

Implementing a Hardware Appliance Product:

Applied usage of qemu/KVM and libvirt



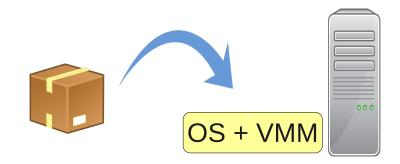


Basics

- Computer Appliance is usually a dedicated and separate piece of Hardware that:
 - Provide specific service(s) and/or make available a set of resources
 - Composed, usually, by a specific purpose hardware architecture
 - Customized OS and software stack
 - Tightly integrated hardware/software perceived as an unity.
 - "Decouple and Share" Factor



- Virtual Appliance is:
 - Software and Services delivery model: single package/image.
 - Freedom of choice with regard to underlying hardware/hypervisor
 - Software stack and OS usually tightly integrated – no traditional installation required, increased control of configuration.
 - Reuse, Reuse paradigm







Revisited Hardware Appliance

- Combine the strengths of both Computer Appliances and Virtual Appliances
 - Develop your software/service as a virtual appliance
 - Single software stack testing stream
 - Single virtualization abstraction layer
 - Shorter time to market
 - Customer standpoint:
 - Flexibility

Deployment

Scalability

Serviceability

Tailored costs



OR







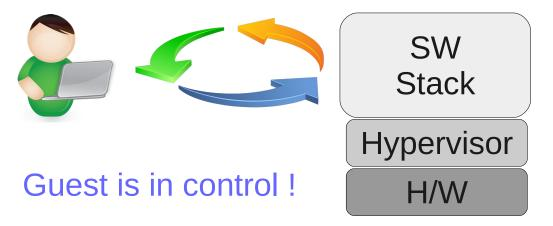
Requirements





Basics

- As any other appliance, all the user sees is the software/service being provided:
 - No awareness of virtualization
 - Need for "owning" resources
- Compromise between decoupling and tight integration
 - Maintain virtual appliance isolation
 - Host need to react to guest operations
- New integration levels on:
 - Out of the box experience
 - Appliance life cycle







Pushing the Envelop on Requirements

Out of the Box

- Configuration
- Graphical console
- Hardware detection and information
- Connectivity

Life Cycle

- Updates
- Power cycle
- Backup/Restore
- Serviceability
- Hardware events





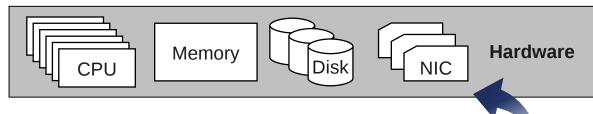
Implementation





Configuration

- Inspects host resources and automatically generates a domain.xml
 - Memory
 - CPUs
 - NICs
 - SMBIOS



- Renewed each reboot
- Solution: Find/replace utility
 - Operates on an XML template
 - Inspects H/W and apply pre-defined formulas

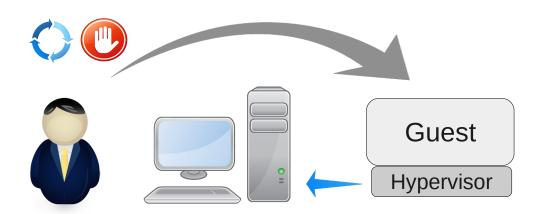






Power Cycling

- Since guest is in control, power cycling the guest needs to be reflect in the host
- Libvirt provides virConnectDomainEventRegister()
 - At the time, no distinction across shutdown/reboot
- Solution: Libvirt events watchdog
 - Register an Action Handler against libvirt
 - Guest "sets a bit" on the host to differentiate across shutdown and reboot

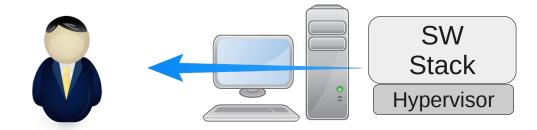






Graphical Console

- The appliance console needed to reflect guest's console
- SDL not working well
- Solution: Needed to reach for a frame-buffer based VNC client

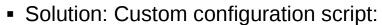




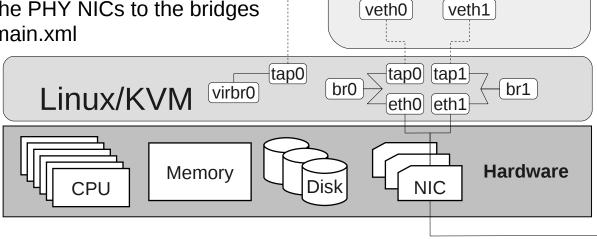


Networking

- Only the guest should have access to external network
 - All NICs added to bridges
 - All PHY NICs stripped down from IP configuration
 - All vNICs added accordingly
- Private network between host/guest
- React to H/W changes



- Detects available NICs
- Creates the bridges
- Associate the PHY NICs to the bridges
- Update domain.xml



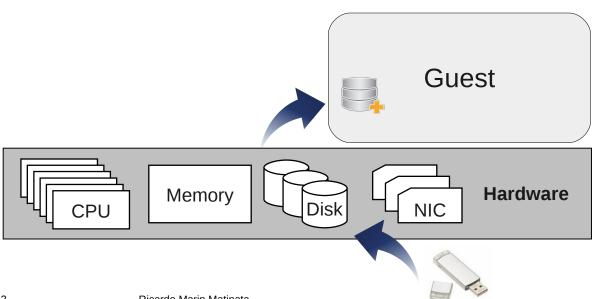
veth2

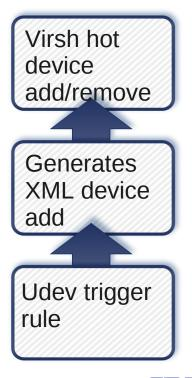
Guest



USB Storage

- Guest needs direct access to any plugged USB storage
- No reliable USB pass-through available
- Disk hot add/remove presented some challenges, including libvirt
- Solution: Passing through USB devices as virtio disks
 - Combination of udev trigger and hot disk add/remove
 - Requires creating an XML snippet and passing on to libvirt









CD/DVD Access

- Owned by the guest, R/W support
- No ATAPI emulation support

 Bug in qemu passing thorugh CDROM to the guest: Couldn't handle correctly media changes.

Solution; DBUS monitor

Had to reach for DBUS events (insert/eject)

- Combined with hot add/remove

Guest

Memory

Disk

NIC

Hardware

Virsh hot device add/remove

Generates XML device add

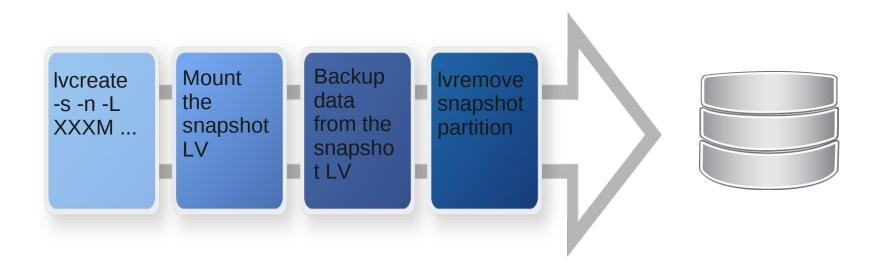
DBUS media change





Backup/Restore

- Periodically take guest's image snapshots
- No reliable solution available
- Solution: LVM Snapshots







Other Details

- Updates
 - Coalesce the guest, update VM blob and bring back up
- Hardware Attributes
 - Entitlement and Service
 - Guest inherent host's
- Serviceability
 - SOS Reports
 - Guest dumps





Summary

- Having a full fledged OS like Linux, as host, facilitated the overall implementation
- At certain times, the existing interfaces were clearly too low level
 - Need to touch many different subsystems
 - Clearly, the implementation of policies could have make it easier to setup the environment
 - Networking
 - Memory
 - CPUs
- Some of the problems found seemed to be related to the scope of testing.
- Troubleshooting was too hard
 - Need better logging and debug levels





Moving forward...

- From a product development perspective, there needs to be more of a SDK mindset.
- Objective and to the point APIs
 - Node level, KVM specific actions
- Extensive documentation
- Extensive logging and troubleshooting

